

SERIES EMAX-RO

Rotative Magnetic Absolute Encoder



- Magnetic Single-turn Absolute Encoder
- Angular measurement without bearing
- High resolution, 16000 measuring steps / turn
- Additional incremental signals for highly dynamic drives
- Diverse Interfaces available:
 - Standard: SSI or CANopen
 - On request: RS422, RS422 (addressable), RS232, CAN BASIC ELGO
 - In preparation: BISS-C

EMAX-RO - Rotative Magnetic Absolute Encoder

General: The angle measuring system EMAX-RO is a combination of a sensor and a magnetic ring. The magnetic ring is mounted directly to an engine shaft or an axle. This ensures a quick and easy installation. EMAX-RO is especially suited for measuring rotative angles. The sensor head with its high protection class is resistant against any kind of dust and dirt and works completely without wear.

Furthermore, the rotative measuring system EMAX-RO has the advantage of absolute measurement and therefore belongs in the category of single turn encoders.

Essential features:

- Rotative angle measuring system
- Resolution of 16000 measuring steps over 360° (other resolutions on request)
- Absolute measurement
- Different interfaces are available
 Absolute: Standard: SSI or CANopen
 On request: RS422, RS422 (addressable),
 RS232 or CAN BASIC ELGO
 In preparation: BISS-C
 Incremental: 90° phase shifted square-wave signals
 (TTL or HTL) or 1 Vss sine/cosine signals
- Direct measurement on engine shaft or axis possible
- No wear thanks to contact-free measuring principle

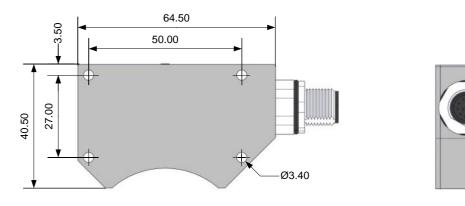


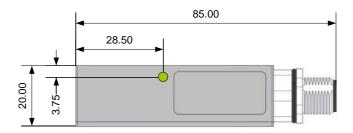
The magnetic ring: The magnetic ring that is included in the delivery has a diameter of 50.95 mm (max. 1000 rpm) or 51.50 (max. 20000 rpm) in the version with protection ring.

Caution: the measuring system may only be operated with the corresponding magnetic ring!

Distance between ring and sensor: The ideal distance between the magnetic ring and the active sensor area of the measuring system is between 0.5 ... 1.0 mm <u>without</u> protection ring and max. 0.45 mm <u>with</u> protection ring. Outside this area, proper functioning of the device cannot be guaranteed!

Dimensions sensor:





Technical Data:

	_
Mechanical	Data

Mechanical Data	
Measuring principle	Absolute
Repeat accuracy	+/- 1 Increment
System accuracy in μm at 20 °C	+/- $(150 + 20 \times L)/ +/- 0,35^{\circ}$ (type designation 010) +/- $(50 + 20 \times L)/ +/- 0,16^{\circ}$ (type designation F10)
Sensor distance to magnetic Ring	max. 1.0 mm (without protection ring) max. 0.45 mm (with protection ring)
Basic pole pitch	5 mm
Sensor housing material	Zinc die cast
Housing dimensions	L x W x H = 62 x 40 x 20 mm
Required magnetic ring	MR 00 051 030 206 0032 050 2 14021 (without protection ring) MR 00 052 030 206 0032 050 2 14021 (with protection ring)
Max. measuring range	360°
Connection type	Circular plug M12 on housing
Weight	130 g (without cable) Cable (accessory): approx. 60 g per meter
Ambient conditions	
Operating temperature	-10 +70 °C (-25 +85 °C) on request
Storage temperature	-25 +85 °C
Protection type	IP40 (standard), IP65 (option V)
Electrical data	
Supply voltage	10 30 VDC
Ripple	<5 %
Current consumption	max. 150 mA
Interfaces	Standard: SSI (Gray or binary), CANopen On request: CAN BASIC ELGO, RS232, RS422 or addressable RS422 In preparation: BISS-C
Resolution	16000 measuring steps/revolution
Max. rotation speed	 20000 rev./min. (depending on interface) ■ 0 to 1000 rpm without protection ring ■ 1000 to 20000 rpm with protection ring
Sensor cable	max. 30 m (depending on interface)

Examples:

EMAX-RO with SSI binary interface, 25 bit and circular plug

 RMAX
 0 0 0 0 0
 0 1 0 C A 0 1 2 5 k
 0
 <

EMAX-RO after ELGO standard with CANopen (DS406) interface, 12 pin round connector, Bitrate125 kbit/s and device address: 0

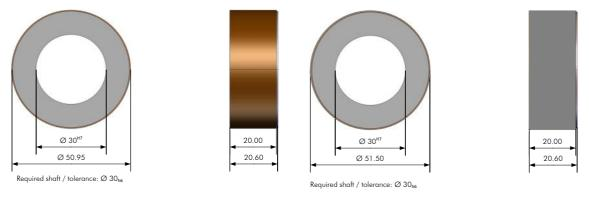
Order Designation:

For orders, please use the following order key:

R∧	AX AABBB CCC D DDEEEEFGGGGGH T JJJJ			
A SN-Number 00 0 99				
В	Signal cable length (cable length in dm)0000 m - (standard version without cable)			
С	Resolution in μ m			
C	010 10 μ m - with system accuracy in μ m +/- (150 + 20 x L) F10 10 μ m - with system accuracy in μ m +/- (50 + 20 x L)			
D	InterfaceSBOSSI-Interface (25 Bit binary code)SG0SSI-Interface (25 Bit Gray code)CA0CANopen (DS406)CN0CAN BASIC ELGO (on request)420RS422 (on request)A20addressable RS422 (on request)230RS232 (on request)			
E	Bit rate 09k6 9600 Bit/s - standard bit rate for RS422 (420/A20) 19k2 19200 Bit/s for RS422 38k4 38400 Bit/s for RS422 125k 125000 Bit/s for CAN 250k 250000 Bit/s for CAN 500k 500000 Bit/s for CAN 1MHz 1000000 Bit/s for CAN			
Additional options				
F	 F Device address 0 F (standard setting: device address 0) standard version 			
G	V Standard version always with 12-pin M12 round connector			
H	A without terminating resistor			
	Inkrementalsignale			
J	H2N5 incremental square wave signals HTL with 2.5 μ m resolution			
	H005 incremental square wave signals HTL with 5 μ m resolution H010 incremental square wave signals HTL with 10 μ m resolution			
	H025 incremental square wave signals HTL with 25 μ m resolution			
	T2N5 incremental square wave signals TTL with 2.5 μ m resolution			
	T005 incremental square wave signals TTL with 5 μ m resolution T010 incremental square wave signals TTL with 10 μ m resolution			
	T025 incremental square wave signals TTL with 25 μ m resolution			
	SC50 sine-cosine signal 1 Vss, 5 mm pole pitch			

Note: options that are not required are filled in with "-"!

Dimensions of the magnetic ring:

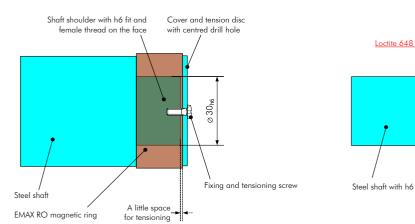


Without protection ring Usage up to max. 1000 rpm

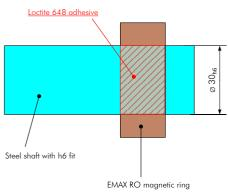
Screw mounting example:

With protection ring Usage up to max. 20000 rpm

Magnetic ring - Installation suggestions:



Adhesive mounting example:



Accessories:

Magnetic ring	MR 00 051 030 206 0032 050 2 14021 (without protection ring) MR 00 051 030 206 0032 050 2 14021 (with protection ring) Resolution 16 000 steps per turn
PNO1	SSI / PROFIBUS Converter
DKA-00-RCF0-050-XXXX-12-T-D-S	Connection cable for EMAX-RO, device side with 12-pol. M12- plug female, cable length 5.0 m, evaluation unit with open wires, 12 wires, twisted pair, drag chain suitable, with shield

Document No.: 799000687 Document Name: EMAX-RO-00-FL-E_38-16 Subject to change - © 2016 ELGO Electronic GmbH & Co. KG **ELGO Electronic GmbH & Co. KG** *Measure - Control - Position Carl - Benz - Str. 1, D-78239 Rielasingen Fon:+49 (0) 7731 9339-0, Fax:+49 (0) 7731 28803 Internet: www.elgo.de, Mail: info@elgo.de*

