


# **EMAX2**

Magnetic Absolute Linear Encoder with Distance Detection



- Absolute encoder with 10  $\mu$ m resolution
- Direct and contact free measurement
- Measuring length up to 10 m possible
- No referencing required (position changes are also recognized in the de-energized state)
- Too large distances between sensor and magnetic tape are detected automatically and signalized by an LED
- Additional incremental square wave or sine-cosine signals for dynamic movement control available
- Available interfaces are SSI (binary or Gray code),
   RS422, addressable RS422, CANopen (DS406) or
   CAN with basic ELGO protocol

# **EMAX2** - Magnetic Absolute Linear Encoder with Distance Detection

#### **General**

The *EMAX2* series is an absolute length measuring system. Sensor, translator and interpolation unit are placed together in a compact zinc die-cast housing. The absolute coded magnetic tape is paste up to a plain area. The *EMAX2* encoder can be mounted with a maximum distance of 1.5 mm to the magnetic tape. With a reduced measuring accuracy the sensor distance can be up to 2.0 mm. The measuring length of the *EMAX2* can be up to 10 meters.

#### **Advantages**


An important advantage of the *EMAX2* is the compact design, which makes the system equally suitable for retrofitting into existing plants as well as for new installations. Due to the absolute measuring principle, the zero point only needs to be set once. Then no further referencing is required. Furthermore, the measuring system impresses with its non-contact and completely wear-free scanning and insensitivity to dust and dirt. To meet the higher degree of protection IP65, the *EMAX2* sensor can be supplied as sealed version (option V).

#### **Interfaces**

The *EMAX2* sensors can be equipped with different interfaces. It is possible to choose between SSI (optionally as Gray or binary code), RS422 resp. addressable RS422 or CANopen according to the "DS406" encoder profile or CAN interface according to the ELGO CAN standard protocol.

#### **Product Features**

- Absolute Measurement: no referencing required, position changes are also recognized in the de-energized state
- Resolution 0.01 mm
- Contactless measuring principle
- Measuring length up to 10 m possible
- Automatic distance monitoring: Too large distances between sensor and magnetic tape are signalized by an LED
- Additional incremental square wave or 1 Vpp sine-cosine signals for dynamic movement control available



#### **Applications**

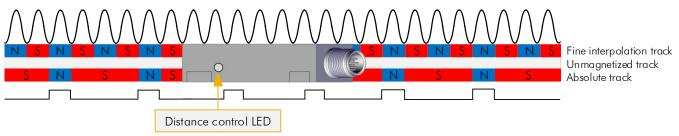
Typical applications are handling systems, conveyor and storage technology, hydraulic presses, stamping machines, casting machines, linear slides, linear drives and pick and place systems.

#### **Functional Principle**

A Hall sensor and a magneto-resistive impedance measuring bridge are guided over a two-track magnetic tape with a fine-interpolation trace and an absolute trace. Together with the sensor line the absolute track provides an absolute value and the fine-interpolation trace provides together with the interpolation electronic the measuring systems high resolution.

The fine interpolation trace encloses alternately north and south pole traces with a distance of 5 mm, which are scanned with resistance bridges and provide a resolution of 0.01 mm. The absolute value provides the sensor line with 16 single Hall sensors; these sensors are scanning the code sections of the north and south poles. The absolute value on the magnetic tape repeats itself every 10 m with *EMAX2*.

### Measurement principle and dual-track encoding of the Magnetic Tape



# **EMAX2** - Magnetic Absolute Linear Encoder with Distance Detection

#### **Technical Data**

EMAX2 (Standard Version)		
Mechanical Data		
Measuring principle	absolute	
Measurement	linear	
Repeat accuracy	± 1 increment	
System accuracy in $\mu$ m at 20° C	010 ( $\pm$ 150 + 20 x L) F10 ( $\pm$ 75 + 20 x L) L = measuring length in meters	
Distance from sensor to the magnetic tape	max. 1.5 mm (2.0 mm with reduced measuring accuracy)	
Basic pole pitch	5 mm	
Sensor housing material	Zinc die-cast	
Housing dimensions	L x W x H = 70 x 16 x 30 mm	
Required magnetic tape	AB20-50-10-2-R-11	
Measuring length	up to 10 m	
Connection	12 pin M12 round connector (external)	
Sensor cable	as Accessory (standard length = 5 m)	
Weight	sensor: approx. 50 g (without cable) cable: approx. 60 g / m (accessory)	
Electrical Data		
Power supply voltage	+ 10 30 VDC	
Residual ripple	<10 %	
Current consumption	max. 150 mA	
Interfaces	SSI, CAN or RS422 (see type designation)	
Resolution	0.01 mm	
Operating speed	max. 4 m/s	
Environment Conditions		
Storage temperature	-20 +85° C	
Operation temperature	-10 +70° C (-20 +85° C on request)	
Humidity	max. 95 %, not condensing	
Protection Class	IP40 (Standard) IP65 (Option V)	

#### **Type Designation**

For orders, please use the following order code:

#### EMX2 AA BBB CCC DDD EEEE F GGGG H I JJJJ

A SN Number

00 = standard version

01 = first customer-specified version

B Signal Cable Length (in dm)

000 = standardly without signal cable (available as accessory, see last page)

C Resolution in  $\mu$ m

010 = 10  $\mu$ m at system accuracy in  $\mu$ m  $\pm$  (150 + 20 x L) F10 \* = 10  $\mu$ m at system accuracy in  $\mu$ m  $\pm$  (75 + 20 x L)

\* Variant F10 against surcharge

D Interface

SBO = SSI interface (25 bit binary code) SGO = SSI interface (25 bit Gray code)

CAO = CANopen (DS406) CNO = CAN BASIC ELGO

**420** = RS422

CNO = addressable RS422

E Bit rate

**09K6** = 9600 Bit/s with RS422 (standard)

19K2 = 19200 Bit/s with RS422 38K4 = 38400 Bit/s with RS422 125k = 125000 bit/s with CAN 250k = 250000 bit/s with CAN 500k = 500000 bit/s with CAN 1MHz = 1000000 bit/s with CAN

#### Additional Options

**F** Address = device address 0.. F (standard setting: 0)

G ---- = standard generally with 12-pin round connector on sensor housing (fixed cable outlet on request)

H V = sealed IP65 version

A = without termination resistor

#### J Additional Incremental Signals

= HTL square wave signals with 2,5  $\mu$ m resolution H005 = HTL square wave signals with 5  $\mu$ m resolution H010 = HTL square wave signals with 10  $\mu$ m resolution H025 = HTL square wave signals with 25  $\mu$ m resolution T2N5 = TTL square wave signals with 2,5  $\mu$ m resolution T005 = TTL square wave signals with 5  $\mu$ m resolution T010 = TTL square wave signals with 10  $\mu$ m resolution T025 = TTL square wave signals with 25  $\mu$ m resolution SC50 = 1 Vpp Sine-Cosine signals with 5 mm pole pitch

Note: Please fill in "-" for ordering options which are not desired.

#### Order example:

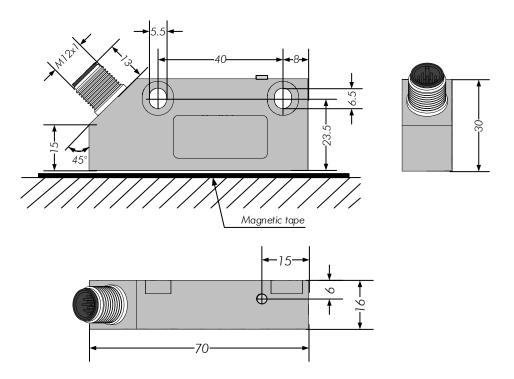
## EMX2 00 015 010 CA0 250K 0 - - - - V A T005 AA BBB CCC DDD EEEE F GGGG H I JJJJ

ELGO standard *EMAX2* with 1.5 m cable, 10  $\mu$ m standard resolution, CANopen (DS406) interface with 250000 bit/s, standard device address "0", as sealed IP65 construction, without termination resistor and with TTL square wave signals with 5  $\mu$ m resolution.

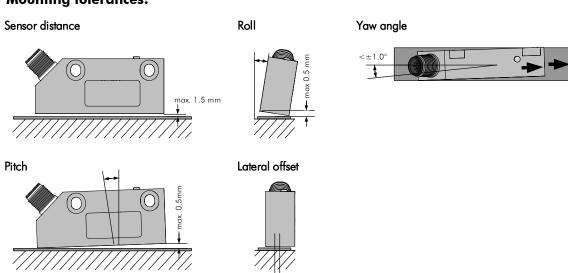
Your order:

EMX2 \_\_\_\_\_ - - - - - AA BBBCCC DDD EEEE F GGGG H I J J J J

## **Dimensions:**



# **Mounting tolerances:**



#### **Accessories:**

Order designation	Description
AB20-50-10-2-R-11	Absolute encoded magnetic tape for EMAX2 (max. measuring length 10 m)
Magnetic tape end cap set 10 mm	2 end caps (10 mm) and 2 x M3 screws; Additional fixation for linear or radial application, as well as for protection of magnetic tape ends. Art. No. 731031002
FS-1000, FS-1500, FS-2000	Guide rails for EMAX2 (length indication in mm)
PNO1	SSI / PROFIBUS converter
DKA-00-RCF0-050-XXXX-12-T-D-S	Connection cable for EMAX2 with RCF0 = female M12 round connector, 050 = 5.0 m standard cable length, 12 = 12-pin M12 round connector (female), T = twisted pairs, D = drag chain suitable, S = with screen/shield

 $\pm 0.5~\text{mm}$ 

Document No.: 799000815 Document Name: EMAX2-00-FL-E\_07-20 Subject to modifications - © 2020 ELGO Electronic GmbH & Co. KG ELGO Electronic GmbH & Co. KG
Measuring | Positioning | Control

Carl - Benz - Str. 1, D-78239 Rielasingen Fon:+49 (0) 7731 9339-0, Fax:+49 (0) 7731 28803 Internet: www.elgo.de, Mail: info@elgo.de

